

#### MAHARASHTRA STATE BOARD OF TECHNICAL EDUCATION (Autonomous) (ISO/IEC - 27001 - 2013 Certified) WINTER - 19 EXAMINATION

## Model Answer

Subject Name: Automobile manufacturing process

Subject Code:

22439

## **Important Instructions to examiners:**

- 1) The answers should be examined by key words and not as word-to-word as given in the model answer scheme.
- 2) The model answer and the answer written by candidate may vary but the examiner may try to assess the understanding level of the candidate.
- 3) The language errors such as grammatical, spelling errors should not be given more Importance (Not applicable for subject English and Communication Skills.
- 4) While assessing figures, examiner may give credit for principal components indicated in the figure. The figures drawn by candidate and model answer may vary. The examiner may give credit for any equivalent figure drawn.
- 5) Credits may be given step wise for numerical problems. In some cases, the assumed constant values may vary and there may be some difference in the candidate's answers and model answer.
- 6) In case of some questions credit may be given by judgement on part of examiner of relevant answer based on candidate's understanding.
- 7) For programming language papers, credit may be given to any other program based on equivalent concept.

Q. No.	Sub Q.	Answer	Marking Scheme
1100	N.		2
1		Attempt any FIVE of the following.	10
	a	Define forging.	02
		Answer: Definition of Forging: Forging can be defined as the controlled plastic deformation of metals at elevated temperatures in to a predetermined size or shape using compressive forces exerted, through some type of die, by a hammer, a press or upsetting machine. OR Forging is a plastic flow of metal by the application of compressive forces in which size and shape is changed permanently without failure. OR Forging is a deformation process in which work is compressed between two dies using either impact or gradual pressure to form the part. OR Forging refers to the production of those parts which must be heated in a close furnace to a desired temperature in order to acquire sufficient plasticity & shaping it in dies under the pressure of heavy hammers, forging machines & presses.	02
	b	List four automotive components manufactured by press work.	02
		<b>Four automotive components produced by press work:</b> ( <i>Any four-1/2 mark each</i> ) Washer, switch panels, automotive body panels, motor cover bracket, steel net, cage, filters, fuel tank, filter cap, brackets, wheel rims, cover plates, clamps, frames, channels, side panel, door panels, bonnets, fenders.	02



WINTER – 19 EXAMINATION

# <u>Model Answer</u> Subject Name: Automobile manufacturing process

Subject Code:

1. Stop     02       2. stripper     3. pilot       4. knock out     02       5. Pressure pad     02       d List four advantage of welding.     02       Answer:     Advantages of welding process (Any four - 1/2 Marks Each)     1/2 mark       1) It produce permanent joint.     1/2 marks Each)     1/2 mark       1) It produce permanent joint.     1/2 marks Each)     1/2 marks Each)       1) Strong and tight joining     (any       5) Cost effectiveness     (any       6) Simplicity of welded structures design     7) Welding processes may be mechanized and automated       e     Enlist four factors affecting selection of cleaning process.     02       Answer:     1. Type of Contaminants     02       2. Composition of metal     3. Thickness of rust and scale     02       4. Degree of cleanliness required     02     02       5. Condition of metal     6. Surface finish tolerances     02       6. Surface finish tolerances     7. Allowable metal loss.     02       f     Sketch axis orientation for VMC     02	c	State any four names of die accessories.	02
2. stripper     02       3. pilot     4. knock out       5. Pressure pad     02       d List four advantage of welding.     02       Answer:     02       Advantages of welding process (Any four - 1/2 Marks Each)     1/2 mark for each       1) It produce permanent joint.     2) Large number of metals can be welded.       3) Freedom in design.     (any four - 1/2 Marks Each)       4) Strong and tight joining     (any four)       5) Cost effectiveness     (any four)       6) Simplicity of welded structures design     7) Welding processes may be mechanized and automated       c     Enlist four factors affecting selection of cleaning process.     02       Answer:     1. Type of Contaminants     02       2. Composition of metal     3. Thickness of rust and scale     02       4. Surface finish tolerances     7. Allowable metal loss.     02       f     Sketch axis orientation for VMC     02       Answer: (Credit should be given to appropriate answer)     02		List of die accessories:- any four (2 marks)	
2. stripter         3. pilot         4. knock out         5. Pressure pad         d       List four advantage of welding.         02         Answer:         Advantages of welding process (Any four - 1/2 Marks Each)         1) It produce permanent joint.         2) Large number of metals can be welded.         3) Freedom in design.         4) Strong and tight joining         9) Cost effectiveness         6) Simplicity of welded structures design         7) Welding processes may be mechanized and automated         e       Enlist four factors affecting selection of cleaning process.         02         Answer:         1. Type of Contaminants         2. Composition of metal         3. Thickness of rust and scale         4. Degree of cleanliness required         5. Condition of metal         6. Surface finish tolerances         7. Allowable metal loss.         f         Sketch axis orientation for VMC         02         Answer: (Credit should be given to appropriate answer)         02			
4. knock out       5. Pressure pad       02         d List four advantage of welding.       02         Answer:       Advantages of welding process (Any four - 1/2 Marks Each)       1/2 mark         1) It produce permanent joint.       2) Large number of metals can be welded.       7/2 mark         3) Freedom in design.       (any for each       (any for each         4) Strong and tight joining       (any four)       (any four)         5) Cost effectiveness       (any four)       (b) Strong and tight joining         7) Welding processes may be mechanized and automated       7) Welding processes may be mechanized and automated       7)         e       Enlist four factors affecting selection of cleaning process.       02         Answer:       1. Type of Contaminants       2. Composition of metal       02         3. Thickness of rust and scale       02       02       02         4. Degree of cleanliness required       5. Condition of metal       02         5. Condition of metal       6. Surface finish tolerances       7. Allowable metal loss.       02         f       Sketch axis orientation for VMC       02       02         Answer: (Credit should be given to appropriate answer)       02       02		2. stripper	02
5. Pressure pad       02         d       List four advantage of welding.       02         Answer:       Advantages of welding process (Any four - 1/2 Marks Each)       1/2 mark         1) It produce permanent joint.       2) Large number of metals can be welded.       1/2 mark         3) Freedom in design.       (any       (any         4) Strong and tight joining       (any       (any         5) Cost effectiveness       (any       (four)         6) Simplicity of welded structures design       7) Welding processes may be mechanized and automated       02         e       Enlist four factors affecting selection of cleaning process.       02         Answer:       1. Type of Contaminants       2. Composition of metal       02         3. Thickness of rust and scale       4. Degree of cleanliness required       02         5. Condition of metal       03       6. Surface finish tolerances       02         f       Sketch axis orientation for VMC       02         Answer: (Credit should be given to appropriate answer)       02         Image: state of the should be given to appropriate answer)       02		3. pilot	
d       List four advantage of welding.       02         Answer:       Advantages of welding process (Any four - 1/2 Marks Each)       1/1 mark         1) It produce permanent joint.       1/2 mark         2) Large number of metals can be welded.       1/2 mark         3) Freedom in design.       4/2 mark         4) Strong and tight joining       5/2 mark         5) Cost effectiveness       6/2 mark         6) Simplicity of welded structures design       7/2 Welding processes may be mechanized and automated         e       Enlist four factors affecting selection of cleaning process.       02         Answer:       1. Type of Contaminants       02         2. Composition of metal       3. Thickness of rust and scale       02         4. Degree of cleanliness required       5. Condition of metal       02         6. Surface finish tolerances       7. Allowable metal loss.       02         f       Sketch axis orientation for VMC       02         Answer: (Credit should be given to appropriate answer)       02         6.       Answer: (Credit should be given to appropriate answer)       02		4. knock out	
Answer:       Advantages of welding process (Any four - 1/2 Marks Each)       '/: markfor each         1) It produce permanent joint.       2) Large number of metals can be welded.       '/: markfor each         3) Freedom in design.       (any         4) Strong and tight joining       (any         5) Cost effectiveness       (any         6) Simplicity of welded structures design       7) Welding processes may be mechanized and automated         e       Enlist four factors affecting selection of cleaning process.       02         Answer:       1. Type of Contaminants       02         2. Composition of metal       3. Thickness of rust and scale       02         4. Degree of cleanliness required       02       02         5. Condition of metal       02       02         6. Surface finish tolerances       7. Allowable metal loss.       02         f       Sketch axis orientation for VMC       02         Answer: (Credit should be given to appropriate answer)       02         02       Answer: (Credit should be given to appropriate answer)       02		5. Pressure pad	
Advantages of welding process (Any four - 1/2 Marks Each)       1/2 mark         1) It produce permanent joint.       2) Large number of metals can be welded.         3) Freedom in design.       (any         4) Strong and tight joining       (any         5) Cost effectiveness       (any         7) Welding processes may be mechanized and automated       02         Answer:       1. Type of Contaminants       02         3. Thickness of rust and scale       02         4. Degree of cleanliness required       02         5. Condition of metal       02         6       Surface finish tolerances         7. Allowable metal loss.       02         4       Answer: (Credit should be given to appropriate answer)       02	d	List four advantage of welding.	02
1) It produce permanent joint.       ½ mark         2) Large number of metals can be welded.       3) Freedom in design.         4) Strong and tight joining       (any         5) Cost effectiveness       (any         6) Simplicity of welded structures design       7) Welding processes may be mechanized and automated         e       Enlist four factors affecting selection of cleaning process.       02         Answer:       1. Type of Contaminants       02         2. Composition of metal       3. Thickness of rust and scale       02         5. Condition of metal       6. Surface finish tolerances       02         f       Sketch axis orientation for VMC       02         Answer: (Credit should be given to appropriate answer)       02         02       Answer: (Credit should be given to appropriate answer)       02			
1) It produce permeter of metals can be welded.       for each         2) Large number of metals can be welded.       for each         3) Freedom in design.       (any         4) Strong and tight joining       four for welded structures design         7) Welding processes may be mechanized and automated       02         e       Enlist four factors affecting selection of cleaning process.       02         Answer:       1. Type of Contaminants       02         3. Thickness of rust and scale       02         4. Degree of cleanliness required       02         5. Condition of metal       02         6. Surface finish tolerances       7. Allowable metal loss.         f       Sketch axis orientation for VMC       02         Answer: (Credit should be given to appropriate answer)       02         02       Answer: (Credit should be given to appropriate answer)       02			1/
2) Large number of metals can be wended.       (any         3) Strong and tight joining       (any         5) Cost effectiveness       (or)         6) Simplicity of welded structures design       (or)         7) Welding processes may be mechanized and automated       02         c       Enlist four factors affecting selection of cleaning process.       02         Answer:       1. Type of Contaminants       02         3. Thickness of rust and scale       02         4. Degree of cleanliness required       02         5. Condition of metal       02         6. Surface finish tolerances       02         7. Allowable metal loss.       02         Answer: (Credit should be given to appropriate answer)       02         Answer: (Credit should be given to appropriate answer)       02			
4) Strong and tight joining       (ally four)         5) Cost effectiveness       four)         6) Simplicity of welded structures design       7) Welding processes may be mechanized and automated         e       Enlist four factors affecting selection of cleaning process.       02         Answer:       1. Type of Contaminants       02         2. Composition of metal       3. Thickness of rust and scale       02         4. Degree of cleanliness required       02         5. Condition of metal       02         6. Surface finish tolerances       7. Allowable metal loss.       02         f       Sketch axis orientation for VMC       02         Answer: (Credit should be given to appropriate answer)       02         02       02       02		2) Large number of metals can be welded.	for each
4) Strong and right joining       four)         5) Cost effectiveness       four)         6) Simplicity of welded structures design       7) Welding processes may be mechanized and automated         e       Enlist four factors affecting selection of cleaning process.       02         Answer:       1. Type of Contaminants       02         2. Composition of metal       3. Thickness of rust and scale       02         4. Degree of cleanliness required       5. Condition of metal       02         5. Condition of metal       02       02         f       Sketch axis orientation for VMC       02         Answer: (Credit should be given to appropriate answer)       02         Image: Condition of the given to appropriate answer)       02		3) Freedom in design.	(onv
5) Cost effectiveness       10017         6) Simplicity of welded structures design       7) Welding processes may be mechanized and automated         e       Enlist four factors affecting selection of cleaning process.       02         Answer:       1. Type of Contaminants       02         2. Composition of metal       3. Thickness of rust and scale       02         4. Degree of cleanliness required       5. Condition of metal       02         6. Surface finish tolerances       7. Allowable metal loss.       02         f       Sketch axis orientation for VMC       02         Answer: (Credit should be given to appropriate answer)       02         Image: Constructure of the should be given to appropriate answer)       02		4) Strong and tight joining	· · · ·
6) Simplicity of welded structures design       7) Welding processes may be mechanized and automated         e       Enlist four factors affecting selection of cleaning process.       02         Answer:       1. Type of Contaminants       02         3. Thickness of rust and scale       02         4. Degree of cleanliness required       02         5. Condition of metal       02         6. Surface finish tolerances       02         7       Answer: (Credit should be given to appropriate answer)         02       Answer: (Credit should be given to appropriate answer)         02       02			Iour)
7) Welding processes may be mechanized and automated       02         e       Enlist four factors affecting selection of cleaning process.       02         Answer:       1. Type of Contaminants       02         3. Thickness of rust and scale       02       02         4. Degree of cleanliness required       02       02         5. Condition of metal       02       02         6       Surface finish tolerances       02         7. Allowable metal loss.       02       02         7       Sketch axis orientation for VMC       02         Answer: (Credit should be given to appropriate answer)       02       02			
e     Enlist four factors affecting selection of cleaning process.     02       Answer:     1. Type of Contaminants     02       3. Thickness of rust and scale     02       4. Degree of cleanliness required     02       5. Condition of metal     02       6. Surface finish tolerances     02       7. Allowable metal loss.     02       f     Sketch axis orientation for VMC     02			
1. Type of Contaminants       02         2. Composition of metal       01         3. Thickness of rust and scale       02         4. Degree of cleanliness required       5. Condition of metal         6. Surface finish tolerances       7. Allowable metal loss.         f       Sketch axis orientation for VMC       02         Answer: (Credit should be given to appropriate answer)       02         02       02       02	e		02
2. Composition of metal       02         3. Thickness of rust and scale       02         4. Degree of cleanliness required       5. Condition of metal         6. Surface finish tolerances       7. Allowable metal loss.         f       Sketch axis orientation for VMC       02         Answer: (Credit should be given to appropriate answer)       02         02       02       02		Answer:	
2. Composition of metal       02         3. Thickness of rust and scale       02         4. Degree of cleanliness required       5. Condition of metal         6. Surface finish tolerances       7. Allowable metal loss.         f       Sketch axis orientation for VMC       02         Answer: (Credit should be given to appropriate answer)       02         02       02       02		1. Type of Contaminants	
3. Thickness of rust and scale     02       4. Degree of cleanliness required     5. Condition of metal       6. Surface finish tolerances     7. Allowable metal loss.       f     Sketch axis orientation for VMC       02     Answer: (Credit should be given to appropriate answer)			
4. Degree of cleanliness required     02       5. Condition of metal     6. Surface finish tolerances       7. Allowable metal loss.     02       f     Sketch axis orientation for VMC     02       Answer: (Credit should be given to appropriate answer)     02			
5. Condition of metal       6. Surface finish tolerances         7. Allowable metal loss.       02         f       Sketch axis orientation for VMC       02         Answer: (Credit should be given to appropriate answer)       02         Image: Credit should be given to appropriate answer)       02         Image: Credit should be given to appropriate answer)       02			02
6. Surface finish tolerances       7. Allowable metal loss.         f       Sketch axis orientation for VMC       02         Answer: (Credit should be given to appropriate answer)       Image: Credit should be given to appropriate answer)       02         Image: Credit should be given to appropriate answer)       Image: Credit should be given to appropriate answer)       02			
7. Allowable metal loss.       02         f       Sketch axis orientation for VMC       02         Answer: (Credit should be given to appropriate answer)       Image: Credit should be given to appropriate answer)       Image: Credit should be given to appropriate answer)         Image: Credit should be given to appropriate answer)       Image: Credit should be given to approprise answ			
f     Sketch axis orientation for VMC     02       Answer: (Credit should be given to appropriate answer)     Image: Credit should be given to appropriate answer)     Image: Credit should be given to appropriate answer)       Image: Credit should be given to appropriate answer)     Image: Credit should be given to appropriate answer)     Image: Credit should be given to appropriate answer)       Image: Credit should be given to appropriate answer)     Image: Credit should be given to appropriate answer)     Image: Credit should be given to appropriate answer)       Image: Credit should be given to appropriate answer)     Image: Credit should be given to appropriate answer)     Image: Credit should be given to appropriate answer)       Image: Credit should be given to appropriate answer)     Image: Credit should be given to appropriate answer)     Image: Credit should be given to appropriate answer)       Image: Credit should be given to appropriate answer)     Image: Credit should be given to appropriate answer)     Image: Credit should be given to appropriate answer)       Image: Credit should be given to appropriate answer)     Image: Credit should be given to appropriate answer)     Image: Credit should be given to appropriate answer)       Image: Credit should be given to appropriate answer)     Image: Credit should be given to appropriate answer)     Image: Credit should be given to appropriate answer)       Image: Credit should be given to appropriate answer)     Image: Credit should be given to appropriate answer)     Image: Credit should be given to approprime answer)       Image: Credit should			
Answer: (Credit should be given to appropriate answer)         Image: Credit should be given to appropriate answer)         Image: Credi	0		
02	f	Sketch axis orientation for VMC	02
Y + TOOL NOTION		Answer: (Credit should be given to appropriate answer)	
Y+ Z+ X+ Y+ TOOL NOTION			
Y+ Z+ X+ Y+ TOOL NOTION			
Y+ Z+ X+ Y+ TOOL NOTION			
Y+ Z+ X+ Y+ TOOL NOTION			
Y+ Z+ X+ Y+ TOOL NOTION			
Y+ Z+ X+ Y+ TOOL NOTION			
Y+ Z+ X+ Y+ TOOL NOTION			02
Y++ TOOT MOTION			<b>V=</b>
		Y+ 1, 100100	
Fig. Axis orientation for VMC		7001	
Fig. Axis orientation for VMC			
Fig. Axis orientation for VMC			
Fig. Axis orientation for VMC			
		Fig. Axis orientation for VMC	

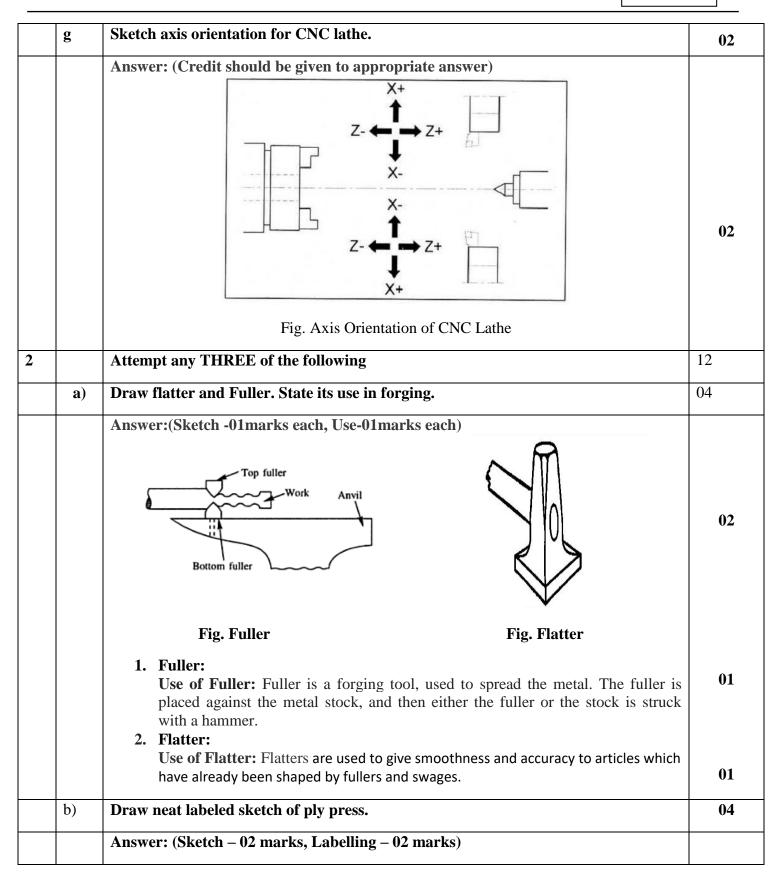


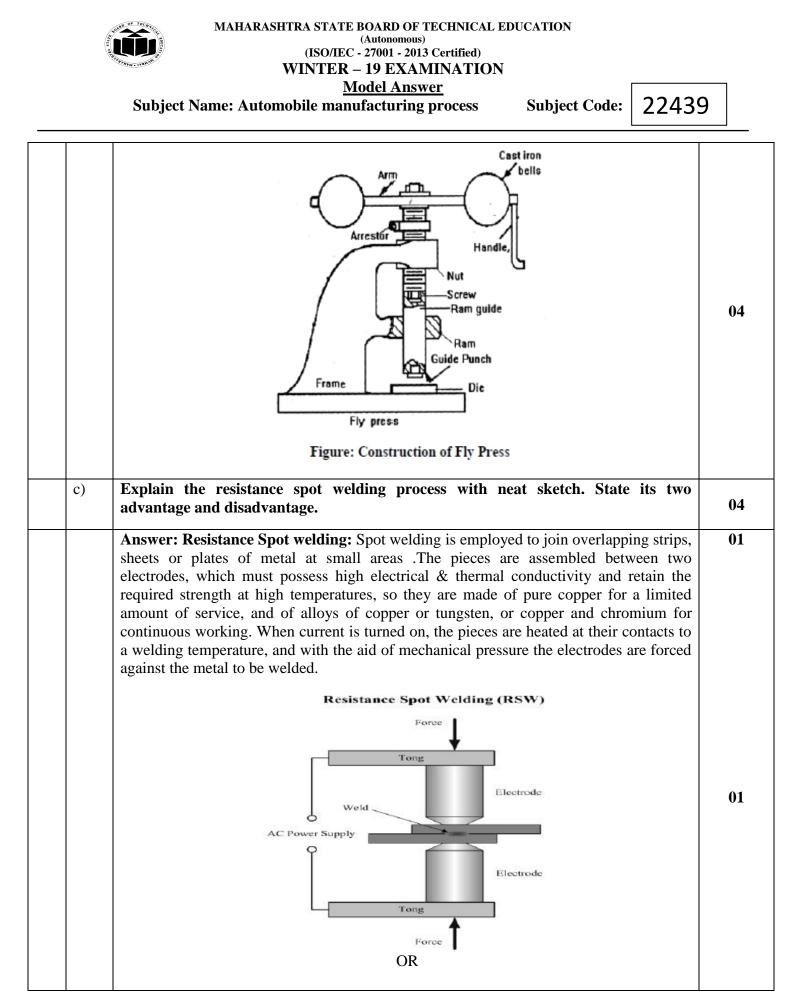
#### MAHARASHTRA STATE BOARD OF TECHNICAL EDUCATION (Autonomous) (ISO/IEC - 27001 - 2013 Certified) WINTER – 19 EXAMINATION

# Model Answer

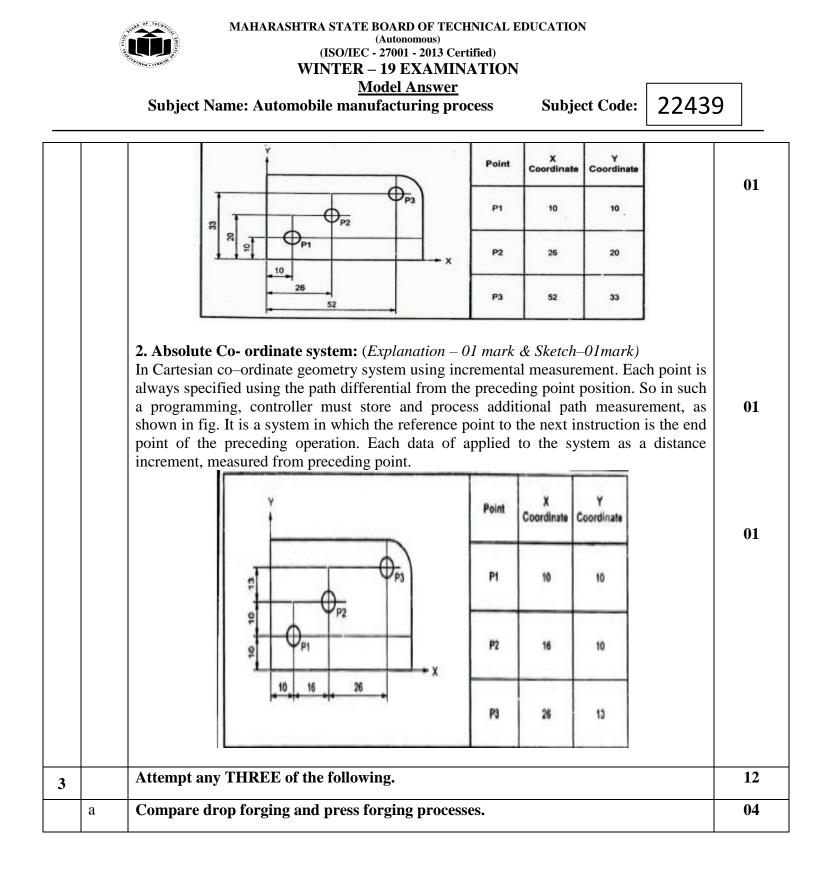
Subject Name: Automobile manufacturing process

Subject Code:





	MAHARASHTRA STATE BOARD OF TECHNICAL EDUCATION (Autonomous) (ISO/IEC - 27001 - 2013 Certified) WINTER – 19 EXAMINATION Model Anguyon	
	Model Answer           Subject Name: Automobile manufacturing process         Subject Code: 22439	9
	Advantages of Resistance Spot Welding (Any Two)  1. Comparatively Low cost 2. Resistance Spot Welding (RSW) method doesn't need highly skilled worker. 3. Distortion or warping of parts is eliminated though it leaves some	01 (any two)
	<ol> <li>Distortion of waiping of parts is eminiated though it leaves some depressions or indentation.</li> <li>The joint made is highly uniform.</li> <li>Automatic or semi-automatic operation both can be done.</li> <li>There is no need for edge preparation.</li> <li>Welding can be done in quick succession. It just needs a few seconds to make the joint.</li> <li>Disadvantages of RSW – (any two)</li> </ol>	
	<ol> <li>The equipment cost is high so it can has an effect on the initial cost.</li> <li>Skilled welders or technicians are needed for the maintenance and controlling.</li> <li>Some metals need special surface preparation for making the RSW a success.</li> <li>The thick jobs are not easy to weld.</li> </ol>	01 (any two)
d)	Describe absolute and Incremental co-ordination system with suitable example.	04
	<b>1. Absolute Co- ordinate system:</b> ( <i>Explanation – 01 mark &amp; Sketch –01mark</i> ) In Cartesian co–ordinate geometry system using absolute measurement. Each point is always specified using same zero of given co–ordinate system as shown in fig. It is a system in which all moving commands are referred to one reference point, which is the origin / set point. All the position commands are given from zero point. The main advantage of this system is that it forces the operator to stop the machine in case of interruptions.	01

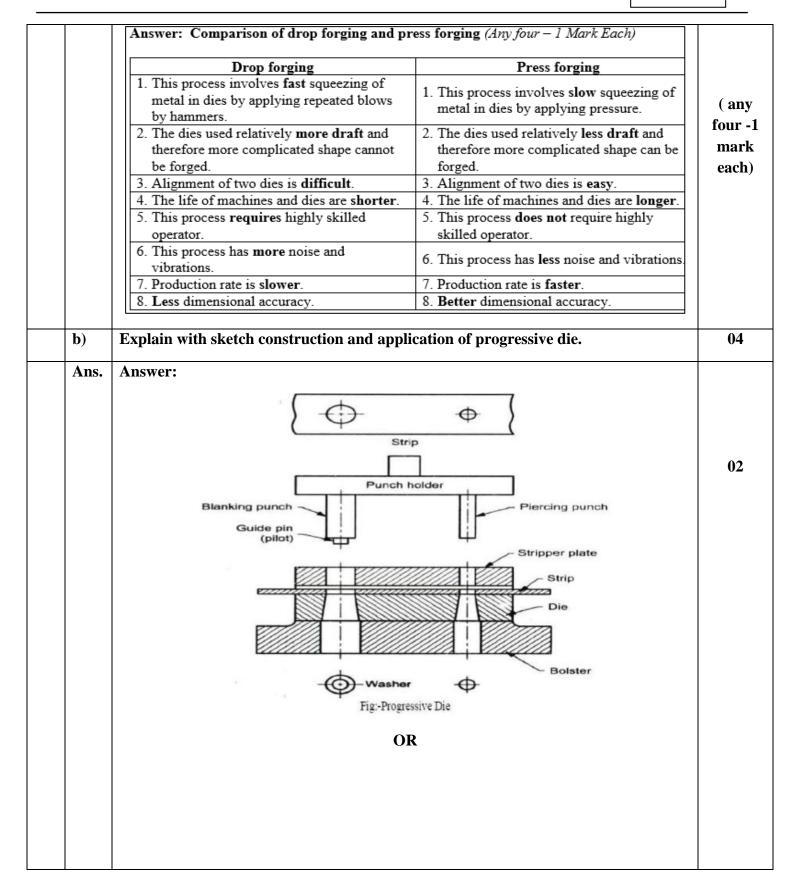




#### MAHARASHTRA STATE BOARD OF TECHNICAL EDUCATION (Autonomous) (ISO/IEC - 27001 - 2013 Certified) WINTER – 19 EXAMINATION Model Answer

Subject Name: Automobile manufacturing process

Subject Code:



	MAHARASHTRA STATE BOARD OF TECHNICAL EDUCATION (Autonomous) (ISO/IEC - 27001 - 2013 Certified) WINTER – 19 EXAMINATION <u>Model Answer</u> Subject Name: Automobile manufacturing process Subject Code: 2243	9
	Upper shoe Punches (4) Stripper Strip stock Die Lower shoe	
	Finished Punch Square punch	
	Construction- A progressive die consists of the following parts.: 1. Stop 2. Sheet metal 3. Pilot 4. Blanking punch 5. Ram 6. Piercing punch 7. Stripper Plate 8. Die 9. Bolster Plate	01
	<ul><li>Application-(any two)</li><li>Progressive die is used to produce parts for various industries such as automotive, electronics and appliances. Example car brake caliper, washer, lid of a beverage can etc.</li></ul>	01
<b>c</b> )	Classify press and give their application.	04
	Classification of press : (Classification 03 marks for any 03 points, application 01 marks any 02 points)         • Basically classified into two groups : <ul> <li>a) Manually operated – hand, ball or fly press</li> <li>b) Power operated – mechanical, hydraulic etc.</li> </ul> • But Presses are briefly classified as : <ul> <li>a. According To The Type &amp; Design Of Frame :</li> <li>1. Inclinable</li> <li>2. Straight Side</li> <li>3. Adjustable Bed</li> <li>4. Gap Frame</li> <li>5. Horning</li> <li>6. Open End</li> <li>7. Pillar</li> </ul> b. According To The Positions Of Frame :       1. Inclinable         1. Inclinable       2. Inclined         3. Vertical       4. Horizontal         c. According To The Actions :       1. Single Action         1. Single Action       2. Double Action	
		(Any 1 mai

	MAHARASHTRA STATE BOARD OF TECHNICAL EDUCATION (Autonomous) (ISO/IEC - 27001 - 2013 Certified) WINTER - 19 EXAMINATION	
	Model Answer         Subject Name: Automobile manufacturing process       Subject Code:	9
d)	d. According To The Mechanism Used For Applying Power To Ram :       1. Crank       2. Eccentric       3. Cam         4. Toggle       5. Screw       6. Knuckle         7. Rack & Pinion       8. Hydraulic       9. Pneumatic         e. According To The Number Of Drive Gears :       1. Single Drive       2. Twin Drive       3. Quadruple Drive         f. According To The Number Of Crankshaft Used :       1. Single Crank       2. Double Crank       9. Pneumatic         g. According To The Method of Transmission of Power From Motor To Crankshaft :       1. Direct       2. Non – Geared       3. Single Geared         4. Double Geared       5. Multiple Geared       3. Single Geared       4. Seaming       5. Extruding       6. Coining         7. Straightening       8. Transfer       9. Forging         Application of press:(Any Two 01 Mark)         Press machines are used for performing sheet metal operations. Following are the sheet metal parts made by using press machine.         1. Car door handles are made using press machine       2. Car grill       5. Bumper         6. Radiator support       7. Guard.         Discuss functions of flux used to welding. Identify properties of material suitable for flux and state two materials used as flux.	01
Ans.	<ul> <li>Functions of flux-</li> <li>1. A flux is a material used for removal of oxides and other undesirable substances.</li> <li>2. Flux is a material used to prevent dissolve or facilitate removal of oxide.</li> <li>3. During welding, flux chemically reacts with the oxides and a slag is formed that floats to and covers the top of the molten puddle of metal and thus keep put atmospheric oxygen and other gases</li> </ul>	01
	<ul> <li>Properties of flux: (Any Two) <ol> <li>It has a low density</li> <li>It can deoxidise the melt.</li> <li>It can form a slag layer.</li> <li>It can absorb gases.</li> <li>It should not produce any harmful gases.</li> <li>Melting point should be less.</li> </ol> </li> <li>Materials used for flux-(Any Two) <ol> <li>For welding aluminium and its alloy: - Flux may contain potassium chloride,</li> </ol> </li> </ul>	01

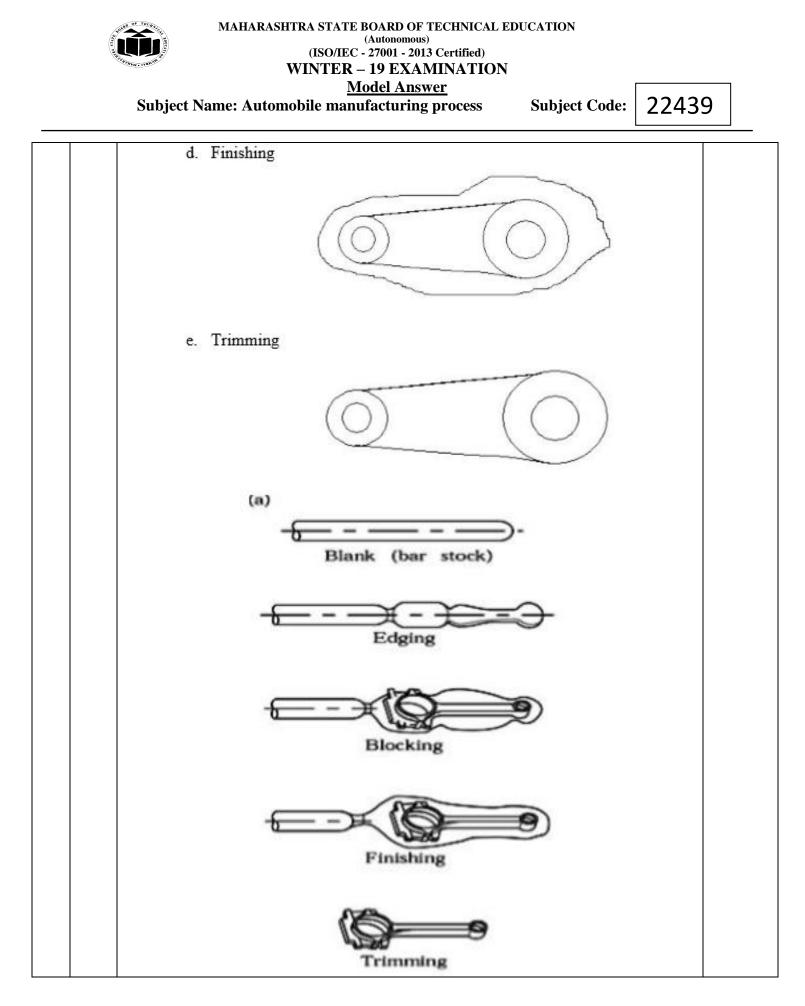


WINTER – 19 EXAMINATION

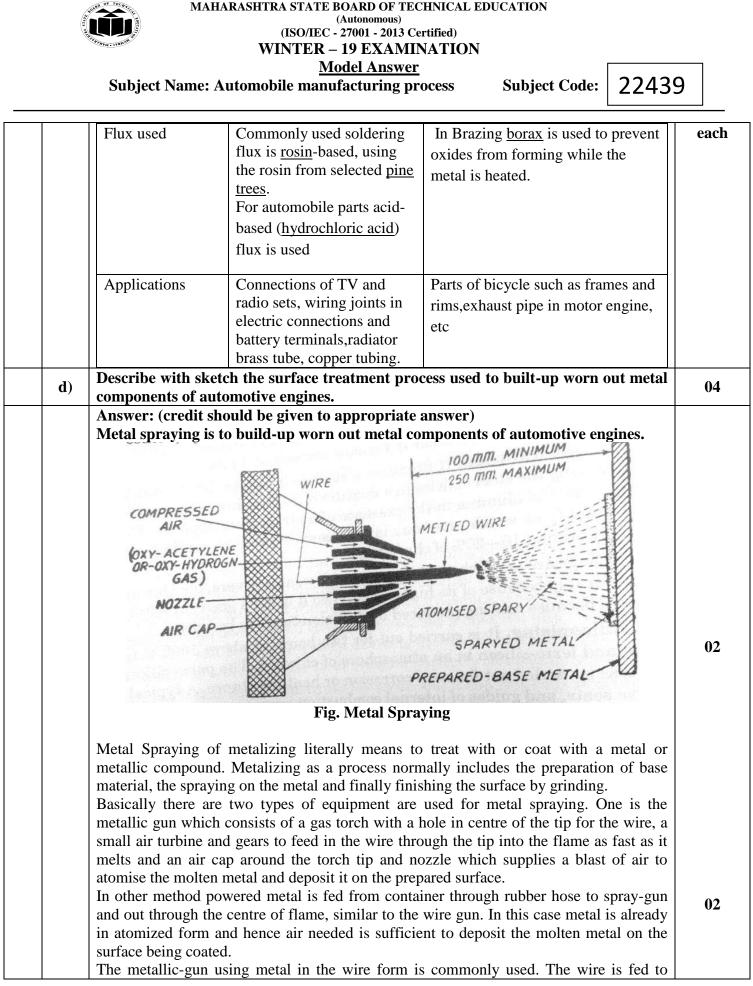
# <u>Model Answer</u> Subject Name: Automobile manufacturing process

Subject Code:

	<ul> <li>lithium chloride etc.</li> <li>2. For welding Copper and copper alloy:- Borax (fused), di-sodium phosphate, magnesium silicate, lime etc</li> <li>3. For welding ferrous metal :- Mixture of borax, sodium carbonate and potassium bicarbonate; sodium carbonate and sodium bicarbonate; borax ,sodium carbonate and sodium nitrate or borax alone used as flux</li> <li>4. For welding carbon steel:- Dehydrated borax and calcium oxide dissolved in liquid</li> <li>5. For welding alloy steel:- Mixture of boric acid , Dehydrated borax and calcium fluorides</li> </ul>	02
4	Attempt any THREE of the following.	12
a)	Select and sketch the forging sequence for manufacturing connecting rod.	04
	a. Fullering:	04



(i		(Autonom) (ISO/IEC - 27001 - 2 WINTER - 19 EX	2013 Certified) AMINATION			
	Subject Nar	<u>Model A1</u> ne: Automobile manufacturi		Subject Code:	22439	
b)	-	hielded metal arc welding (S	SMAW) proces	sses with neat sket	tch. State	04
		tages and disadvantages. etch -01 marks, description-0	1 mank advan	tagos Al mant		
	disadvantage	· -	1 mark, auvan	ltages -01 mark,		
		,	1			
		Electrod	e → Core Wire	Power		
			i curta	Source		
			Coating			0
			— Gas Shi	iold		
		Slag Cover Arc Column (Solidified)	И/	pth of		
			Per	netration		
			200 Calling			
		Solidified Weld				
		Fig. Shielded meta	l arc welding set-u	р		
	Working-	al ana maldina waaa a mad		ala alastuada of		0
		al arc welding uses a met or generating arc between itse				U
	1	al fills the weld gap and	1	1		
	1 1	ng process capable to produce	•			
		shielding flux of a suitable co allic core, forming a gas and a	•	5		
		is the metal surface, supplies s			-	
	the molten r	netal from oxidation and s			-	
	after Solidifica	ation.				
	Advantages-					
		, portable and inexpensive eq	uipment			
	-	e for outdoor applications				0
	Disadvantage	s-(anv two)				
	-	s is discontinuous due to limite	ed length of the	electrode.		
	2. Weld r	nay contain slag inclusions	-			~
		make difficult the process con				0
c)	-	zing and soldering processe ( (iii) flux used and (iv) appli		i) working temper	ature (11)	0
	Answer:	( ) () uppn				
	Point	Soldering		Brazing		
	Working	Below 470 <sup>°</sup> C	Above 4	$470^{0} \text{ C}$		
	Temperature					
	Filler Materia	al Solder	Spelter			1 ma





# WINTER - 19 EXAMINATION

# <u>Model Answer</u> Subject Name: Automobile manufacturing process

Subject Code:

		spray gun at a definite rate melted by an oxyacetylene flame, and then blown on the	
		surface being coated, by compressed air. A sectional view of metal spraying gun is shown in fig.	
	e)	Explain any four references positions used on CNC machines with suitable example.	04
5.	Ans	<ul> <li>Reference positions used on CNC machine: (Imarks each)</li> <li>There are three reference positions on CNC machine: <ol> <li>Machine zero point</li> <li>Work zero point</li> </ol> </li> <li>Machine zero point: At this point coordinates of all axes are zero. Tool moves with respect to this point and position of all axes can be seen on computer screen. Machine zero point is decided by manufacturer of machine.</li> <li>Work zero point: For preparing a program, first tool path is prepared accordinates or operation sequence and then coordinates of all points are determined. These coordinates are determined by considering an original point is known as work zero point.</li> <li>Tool home position: Tool is placed away from work zero point as well as machine zero point for sake of safety of tool, job and machine. The tool is changed only at home position.</li> <li>Reference point: A position in the machine working area which is determined exactly by limit switches. The slide positions are reported to the control by the slides approaching.</li> </ul> Machine zero point Machine zero point Machine zero point Machine zero point Attempt any TWO of the following.	(1marks each)
5.		Attempt any TWO of the following.	12



WINTER – 19 EXAMINATION

# <u>Model Answer</u> Subject Name: Automobile manufacturing process

Subject Code:

	Sketch and describe the following press operations:	
	1. Punching	
a)	2. Shearing and	06
<b>a</b> )	3. Trimming	00
	(i) Punching	
	In punching operation, a hole is the desired result. The size of hole is determined by the	01
	size of punch and clearance is allowed on the die. The figure shows the spacing of hole	
	on plate2 is actuated by the stop1 the stripper plate 4 is attached to die body 5 prevents	
	sheet metal from being lifted along with the punch 3 after punching operation.	
	3	
	4	
		01
	1-1-111	
	TTT/// VIIIIIA	
	(1.Stop, 2.Plate, 3.Punch, 4.Stripper plate, 5.Die)	01
	Figure : Punching Operation	
	(ii) Shearing	
	Shearing is an operation in which blanks are separated from a sheet-metal strip by	
	cutting the opposite sides of the part in sequence.	
	1 177777	
	<b>†</b> <i>V/////</i>	01
		01
	Figure: Shearing operation	
	(iii) Trimming	
	(iii) <b>Trimming</b> Trimming is the process of removing the flash around the edges of the finished forging	
	in a separate press by trimmer dies. Trimming basically presses a part through a cutting	
	die that runs the periphery of the work. The cutting dies are precisely designed to remove	01
	the flash from a particular part. Most often it is desirable to perform this operation while	UI
	the work is still hot for maximum efficiency; therefore it is usually incorporated into the	
	larger production process.	
		Page <b>15</b>

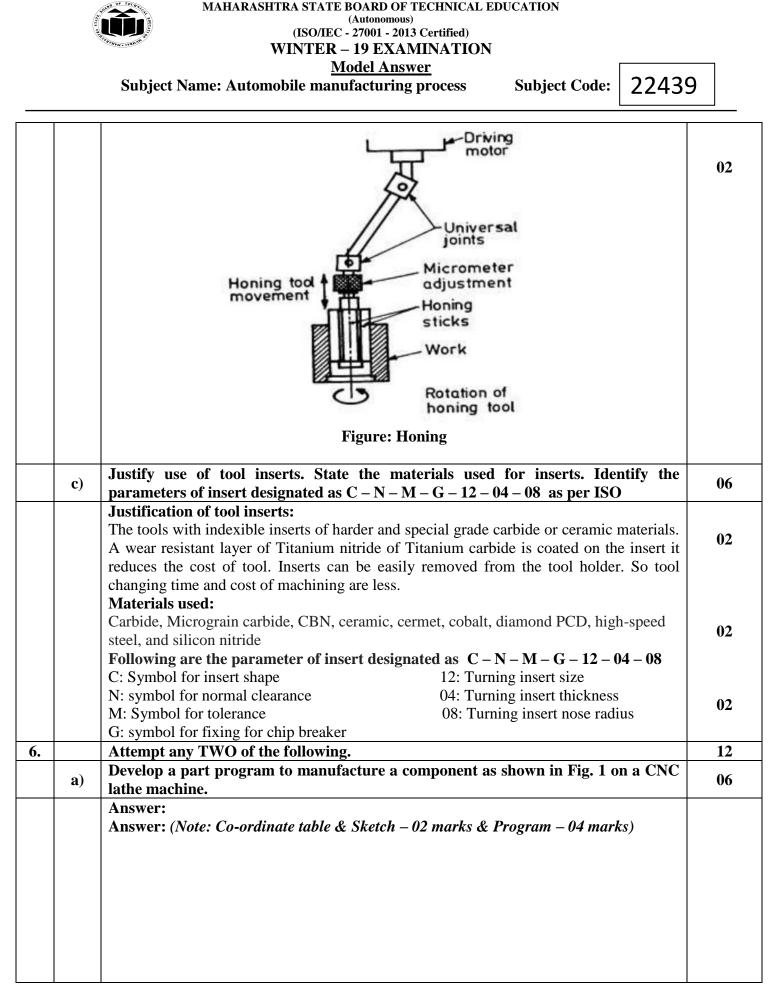


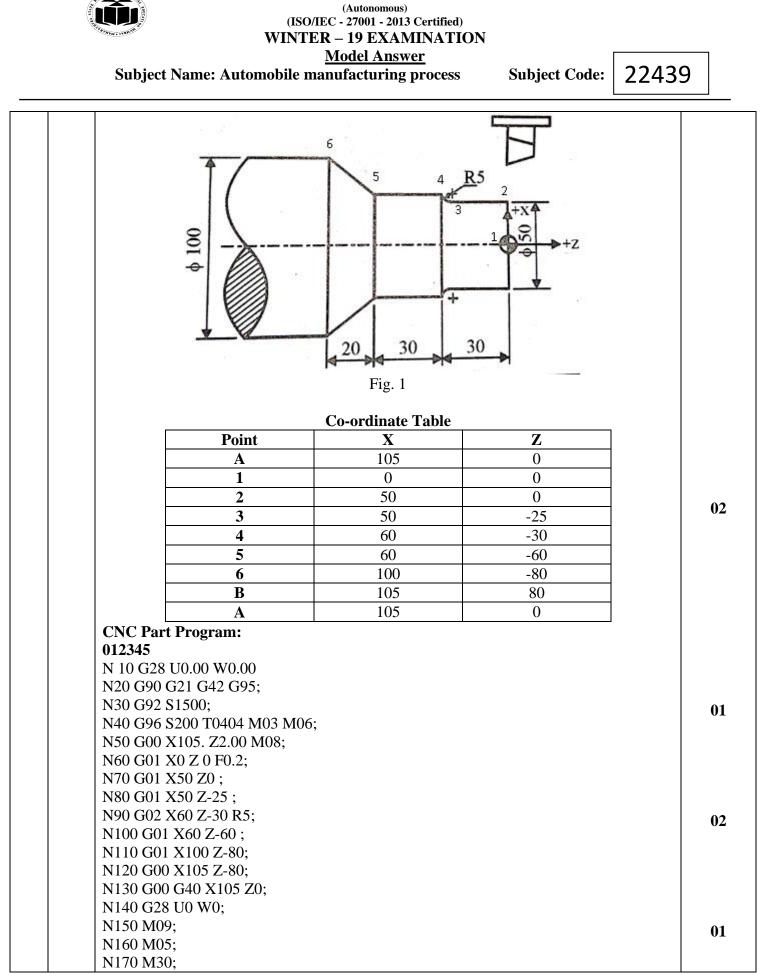
### MAHARASHTRA STATE BOARD OF TECHNICAL EDUCATION (Autonomous) (ISO/IEC - 27001 - 2013 Certified) WINTER – 19 EXAMINATION

# <u>Model Answer</u> Subject Name: Automobile manufacturing process

Subject Code:

	Figure: Trimming operation	01
b)	List microfinishing process. Select and explain the microfinishing process to obtain	06
	correct hole geometry.         List of micro finishing processes::         [1] Grinding         [2] Honing         [3] Lapping	02
	<ul> <li>[4] Burnishing</li> <li>[5] Buffing</li> <li>[6] Polishing</li> <li>Honing Process (micro finishing process) to obtain correct hole geometry:</li> <li>To correct hole geometry in component, honing is used as a micro finishing process. Honing is an abrading process used mainly for finishing round holes by means of bonded abrasive stones called hones. Honing is primarily used to correct out of roundness, taper, tool marks and axial distortion. Abrasives used in honing are Silicon carbide, aluminium oxide, diamond or cubic boron nitride. When honing is done manually; the honing tool is rotated and workpiece is passed back and forth over the tool. Length of motion is such that the stones extend beyond the workpiece surface at the end of each stroke. For precision honing, the work is usually held in a fixture and the tool is given a slow reciprocating motion as it rotates (shown in Fig.). The stones are thus given a complex motion as rotation is combined with oscillatory axial motion. These two motions combine to give a resulting cross-hatch lay pattern. Honing stones may be held in the honing head by cementing them into metal shells, which are clamped into holder or they are cemented directly into holders. Coolants are essential to the operation of this process, to flush away small chips and to keep temperatures uniform.</li> </ul>	02





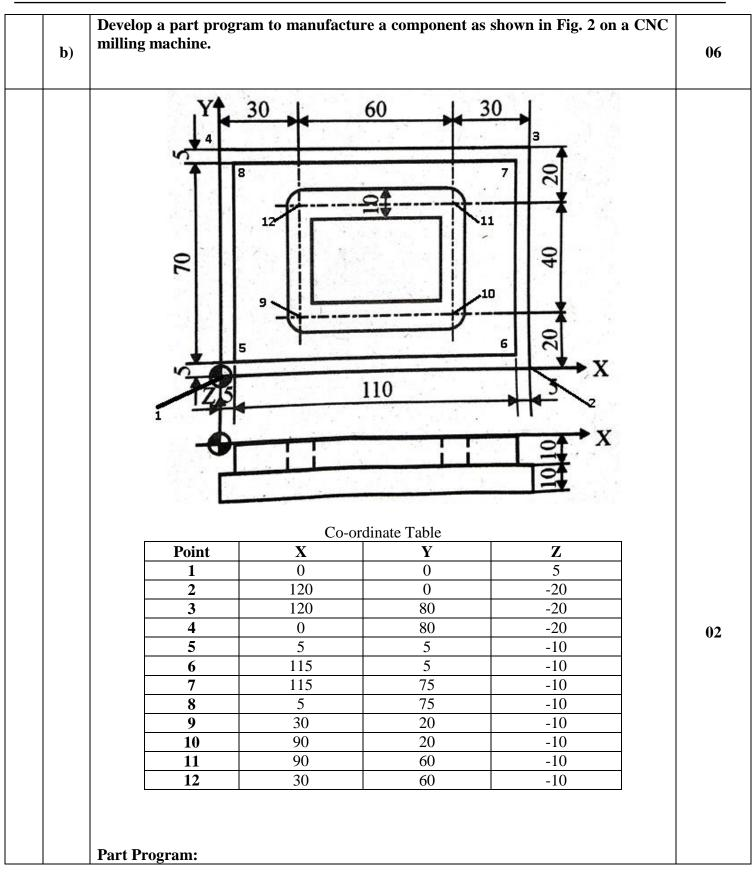
MAHARASHTRA STATE BOARD OF TECHNICAL EDUCATION



#### MAHARASHTRA STATE BOARD OF TECHNICAL EDUCATION (Autonomous) (ISO/IEC - 27001 - 2013 Certified) WINTER – 19 EXAMINATION

## <u>Model Answer</u> Subject Name: Automobile manufacturing process

Subject Code:





### MAHARASHTRA STATE BOARD OF TECHNICAL EDUCATION (Autonomous) (ISO/IEC - 27001 - 2013 Certified) WINTER - 19 EXAMINATION

# <u>Model Answer</u> Subject Name: Automobile manufacturing process

Subject Code:

	0 001;	
	N10 G90 G21;	
	N20 G17 G94;	
	N30 T01 M06;	
	N40 M03 S1500;	
	N50 M08;	
	N60 G00 X0 Y0 Z5;	
	N70 G42 G00 X0 Y0 Z0;	
	N80 G01 Z-20 F100;	01
	N90 G01 X120 Y0 Z-20;	
	N100 G01 X120 Y80 Z-20;	
	N110 G01 X0 Y80 Z-20;	
	N120 G01 X0 Y0 Z-20;	
	N130 G00 Z5;	
	N140 G00 X5 Y5 Z5;	01
	N150 G01 Z-10;	
	N160 G01 X115 Y5 Z-10;	
	N170 G01 X115 Y75 Z-10;	
	N180 G01 X5 Y75 Z -10;	
	N190 G01 X5 Y5 Z-10;	
	N200 G00 X5 Y5 Z5;	
	,	
	N210 G40 G00 X0 Y0 Z5;	01
	N220 G00 X30 Y20 Z5;	01
	N230 G01 X30 Y20 Z-10;	
	N240 G01 X90 Y20 Z-10;	
	N250 G01 X90 Y60 Z-10 ;	
	N260 G01 X30 Y60 Z-10;	
	N270 G01 X30 Y20 Z-10;	
	N280 G00 X30 Y20 Z5;	
	N290 G28 U0 Y0;	
	N300 M09;	
	N310 M05;	
	N320 M30;	
		01
	State functions of ATC. Develop a part program to manufacture a component as	
<b>c</b> )	shown in Fig. 3 on a CNC lathe machine.	06
	Functions of ATC:	02
	An Automatic tool changer or ATC is used in computerized numerical control (CNC)	
	machine tools to improve the production and tool carrying capacity of the machine. ATC	
	changes the tool very quickly, reducing the non-productive time.	
Ans.		

